

LOCAL BUSINESSES BUILDING A BICYCLEFRIENDLY SALISBURY

New Partners for Smart Growth January 31, 2015 Baltimore, Maryland

SO... HOW CAN MY BUSINESS BECOME BIKE FRIENDLY.

- Add a bike rack!
- Give cyclists an incentive to buy from you business!
- Join Bike-SBY's Bicycle Friendly Merchant program



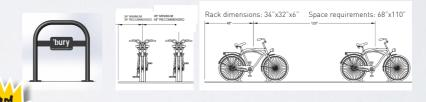
BUSINESSES WITH BRANDED BIKE RACKS

- Main Roots Coffee, (installed)
- WalMart N Sby Blvd (installed)
- Rise Up Coffee (installed)
- Cheers (installed)
- Salisbury Chamber of Commerce, Gov Off Bldg (future)

The City of Salisbury reserves the rights to determine final placement of all bike parking racks purchased through this program. If you have questions regarding site placement considerations, please contact Amanda Pollack, Deputy Director of Public Works for the City of Salisbury: apollack@ci.salisbury.md.us, 410-548-3170



Communicate your business' commitment to bike friendliness! The City of Salisbury and Saris Cycling Group are working together to offer you an opportunity to purchase the new city standard 'Bury Branded Bike Dock at a discounted rate, direct from Saris Cycling Group. Providing safe, secure bike parking is a statement that encourages cyclists to patronize your business.



Questions? Contact jtupper@saris.com Place orders via fax to 608.274.1702 or by email at dgimpel@saris.com

	MSRP	Your Cost:	Qty	Total
Branded Bike Dock	\$310.00	\$250.75		
6260 Anchor Kit	\$22.99	\$11.50		
Shipping	\$35 pe	r rack. Bulk (6+) disco	unts apply	
Ship To:				
Address:				
City: Sta		ite:	Zip:	
Phone: Fax		:		
E-mail:				
Bill To:				
Address:				
City: Sta		ite:	te: Zip:	
CC#:				
Exp Date:		Security Code:		
Signature:				

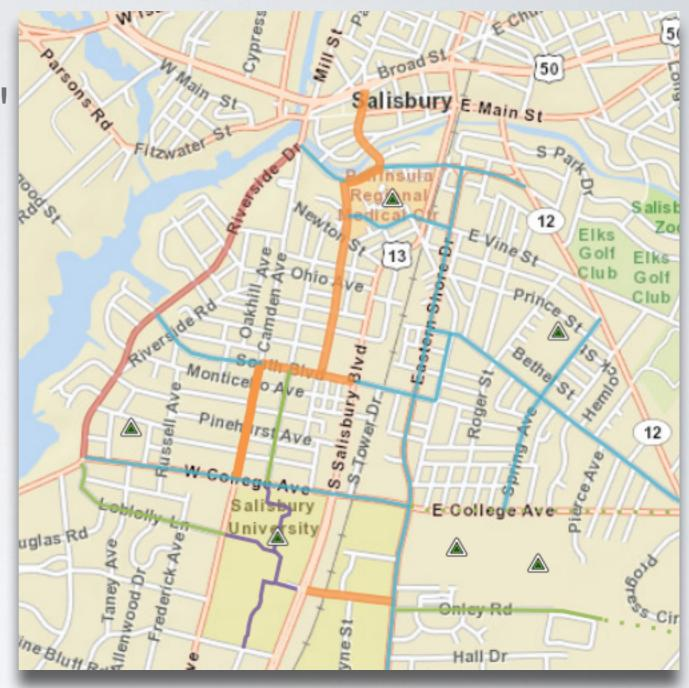
Saris Cycling Group, Inc. 5253 Verona Road Madison WI 53711 Ph:



racks purchased through this program. If you have questions regarding site placement considerations, please contact Amanda Pollack, Deputy Director of Public Works for the City of Salisbury: apollackild.isalisbury.md.us., 410-548-3170

PHASE I "ORANGE ROUTE"

- Connects key destinations
- Allows for expansion
- Integrates with Mayor's vision for Revitalization of Downtown
- Route was officially opened on Sept 5, 2013



Phase I Route (Orange Line)

PROMOTE WITH MAPS



11 W. Main Street

you ride a bike here.

15% off your purchase when

Viva Espresso (store #1)

when you ride a bike here.

105A E. College Ave.

10% off your purchase

10% off your purchase

when you ride a bike here.

Zeppole Cafe 1207 Mount Hermon Road

Get an extra 2nd punch on

your customer card when you ride a bike here.

(Sorry...not valid with other offers)

201 East Vine Street

ride a bike here.

Rise Up Coffee

529 Riverside Drive

Get an extra 2nd punch on your customer card

when you ride a bike here.

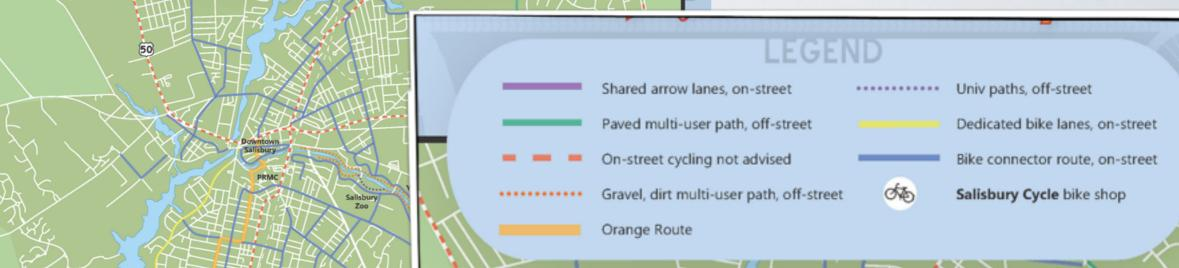
20% off your entire bill when you

(Sorry...not valid with other offers)

Bike Route Map for Salisbury, Maryland

Shared arrow lanes, on-street Paved multi-user path, off-street On-street cycling not advised Gravel, dirt multi-user path, off-street Orange Route Univ paths, off-street Dedicated bike lanes, on-street Salisbury Cycle bike shop Orange Route

PROMOTE WITH MAPS



Tips for Safe Bicycling

OBEY ALL SIGNS & TRAFFIC LIGHTS
Bicycles must be driven like other vehicles
if they are to be taken seriously by motorists.
Never ride against traffic.

RIDE CONSISTENTLY
Ride as close as practical to the right.
Exceptions: when travelling at the normal
speed of traffic, avoiding hazardous
conditions, preparing to make a left turn,
or using a one-way street.

USE HAND SIGNALS

Hand signals tell motorists what you intend to do. For turn signals, point in the direction of your turn. Signal as a matter of courtesy and safety and as required by law.

CHOOSE THE BEST WAY TO TURN LEFT

There are two ways to make a left turn: A.) Like an auto: look back, signal, move into the left lane, and turn left. B.) Like a pedestrian: ride straight to the far-side crosswalk, then walk your bike across, or queue up in the traffic lane.

GO SLOW ON SIDEWALKS

Pedestrains have the right of way on walkways. Give an audible warning when you pass. Cross driveways and intersections at a walker's pace and look carefully for traffic.

AVOID ROAD HAZARDS

watch for sewer grates, slippery manhole covers, oily pavement, gravel adn ice. Cross railroad tracks at right angles. For better control as you move across bumps and other hazards, stand up on your pedals.

RIDE A WELL-EQUIPPED BIKE Outfit your bike with a good bike lock,

tool kit, fenders, and bike bags. You are required to use a strong headlight (visible from 500') and a rear reflector (visible from 600') at night and when visibility is poor.

DRESS APPROPRIATELY

Wear a hard-shell helmet whenever you ride (required by law for cyclists under 16 years old). Wear light colored clothes at night. Make yourself visible as possible.

www.bike-sby.org Page 2 of 2 Map Routes by Bike-SBY. Map Graphics by DiCarlo Digital Copy Center.

All routes shown are for planning purposes only;
the prudent cyclist shall stay informed of current traffic notices, road conditions and weather and avoid riding in unsafe conditions.

Fall 2013

BIKES BRING CULTURE

Art Bike Racks
(Cooperative effort with SU Art students, Bike-SBY, Evolution Brewing)












Art Bike Racks


BIKES BUILD COMMUNITY

- Community Bike
 Swap (Evo)
- Pedal Thru the Park (Main Roots)
- Bike to Work
 Week (Bagel Bakery, Main Roots, Rise Up Coffee)















NEXT STEPS

- Complete Phase 2 Bike Lane Improvements (Riverside Dr, South Blvd) Scheduled for Spring 2015
- Implement city-wide kiosk & way finding system for bike routes between major destinations
- Work with Bicycle Pedestrian Advisory
 Committee to develop Complete Streets Policy
- Work with local businesses to develop then implement for-profit bike share system in Salisbury
- Encourage more businesses to support biking by embracing bike incentives, providing bike facilities, and encouraging employees to bike to work









THANKS!

Stay informed at www.bike-SBY.org, "Like" Bike-SBY on Facebook, and follow Bike_SBY on Twitter